



















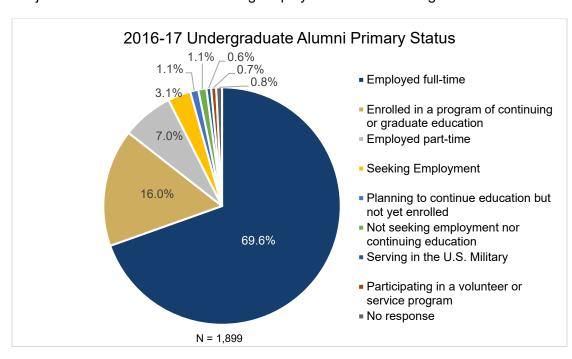




Pennsylvania's State System of Higher Education: 2016-17 Undergraduate Alumni Survey

The 2016-17 Undergraduate Alumni Survey was administered to 18,816 undergraduate degree recipients during the spring of 2019 with the goal of capturing overall satisfaction, employment-search experience, post-graduation employment and/or continuing education, and the importance of various skills acquired while an undergraduate.

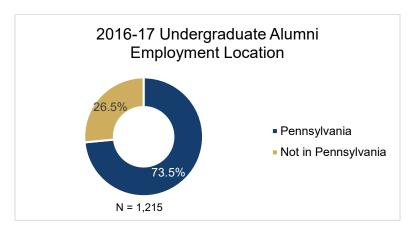
A total of 1,899 undergraduate alumni responded to the survey for an overall response rate of 10.1%. Of those 1,899 undergraduate alumni, 70% were employed full-time, while an additional 16% were enrolled in a program of continuing or graduate education. Roughly 3% were seeking employment and just over 1% were neither seeking employment nor continuing their education.



10.1% Response Rate

A total of 1,899 alumni responded to the 2016-17 Undergraduate Alumni Survey

Of those undergraduate alumni who were employed and provided employment information, 74% were employed in Pennsylvania.



73.5% employed in PA

Of those undergraduate alumni who provided a location of employment, most are employed in PA

PENNSYLVANIA'S STATE SYSTEM OF HIGHER

















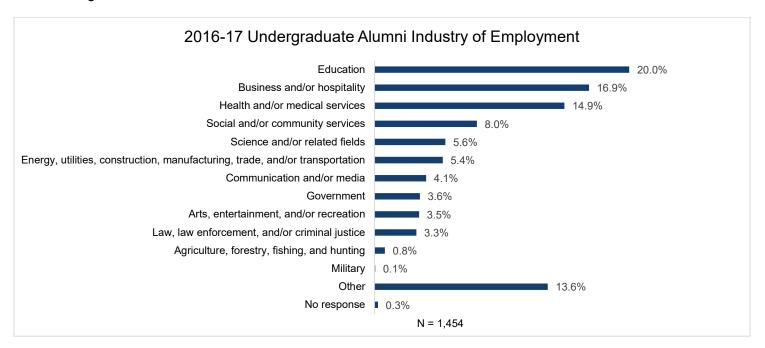




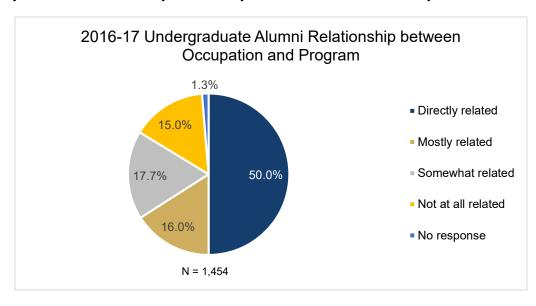




The education industry, business and/or hospitality industry, and health and/or medical services industry employed over 51% of undergraduate alumni. The arts, entertainment, and/or recreation; the agriculture, forestry, fishing, and hunting industry; and the military employed the least number of undergraduate alumni.



Roughly 15% of employed undergraduate alumni said their occupation is unrelated to their program/ area of study, while 50% said their job is directly related to their area of study.



PENNSYLVANIA'S STATE SYSTEM OF HIGHER















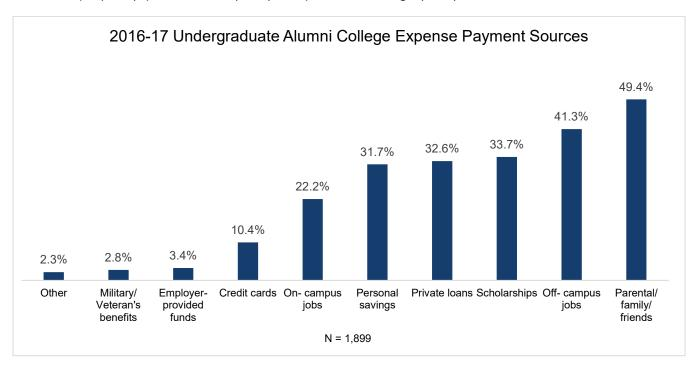




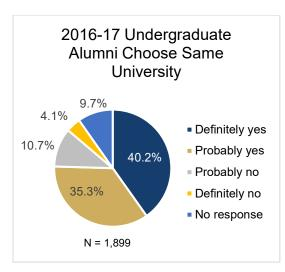


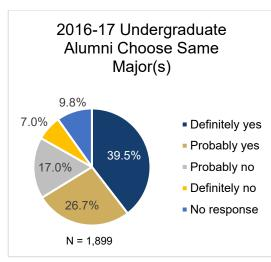


The top five sources for undergraduate alumni to cover their college expenses excluding Federal and/or State financial aid were from parental/family/friends contributions (49%), off-campus jobs (41%), scholarships (34%), private loans (33%) and personal savings (32%).



Overall, 75% of undergraduate alumni said they would choose the same university again if they had to do it over, while 66% would choose the same major(s).





75.5% would choose same University If they had to do it over again, while 66.2% would choose the same

major